

SIEMENS

Data sheet

3RU1116-0EB0

 Overload relay 0.28...0.4 A For motor protection Size S00, Class 10 Contactor mounting Main circuit: screw terminal Auxiliary circuit: screw terminal Manual-Automatic-Reset !!! Phased-out product !!! Successor is SIRIUS 3RU2 Preferred successor type is >>3RU2116-0EB0<<

Figure similar

Product brand name	SIRIUS		
Product designation	thermal overload relay		
General technical data			
Size of overload relay	S00		
Size of contactor can be combined company-specific	S00		
Power loss [W] total typical	6.6 W		
Insulation voltage with degree of pollution 3 rated	690 V		
value			
Surge voltage resistance rated value	6 kV		
Protection class IP			
• on the front	IP20		
Shock resistance	8g / 10 ms		
Type of protection	DMT 98 ATEX G 001		
Protection against electrical shock	finger-safe		
Reference code acc. to DIN EN 81346-2	F		

Ambient conditions

Installation altitude at height above sea level

● maximum	2 000 m
Ambient temperature	
during operation	-20 +70 °C
• during storage	-55 +80 °C
during transport	-55 +80 °C
Relative humidity during operation	100 %
Main circuit	2
Number of poles for main current circuit Adjustable pick-up value current of the current-	3 0.28 0.4 A
dependent overload release	0.20 0.4 A
Operating voltage	
 at AC-3 rated value maximum 	690 V
Auxiliary circuit	4
Number of NC contacts for auxiliary contacts Number of NO contacts for auxiliary contacts	1
Number of CO contacts	
for auxiliary contacts	0
Operating current of auxiliary contacts at AC-15	-
• at 24 V	3 A
• at 110 V	3 A
• at 120 V	3 A
• at 125 V	3 A
• at 230 V	2 A
• at 400 V	1 A
Operating current of auxiliary contacts at DC-13	
• at 24 V	1 A
• at 110 V	0.22 A
• at 125 V	0.22 A
• at 220 V	0.11 A
Protective and monitoring functions Trip class	CLASS 10
·	
Short-circuit protection	
Design of the fuse link	
 for short-circuit protection of the auxiliary switch required 	fuse gL/gG: 6 A, quick: 10 A
Installation/ mounting/ dimensions	
Mounting position	with vertical mounting surface +/-135° rotatable, with vertical mounting surface +/- 45° tiltable to the front and back
Height	87 mm
Width	45 mm
Depth	78 mm

Required spacing	
 with side-by-side mounting 	
— forwards	0 mm
— Backwards	0 mm
— upwards	0 mm
— downwards	0 mm
— at the side	0 mm
● for grounded parts	
— forwards	0 mm
— Backwards	0 mm
— upwards	0 mm
— at the side	6 mm
— downwards	0 mm
• for live parts	
— forwards	0 mm
— Backwards	0 mm
— upwards	0 mm
— downwards	0 mm
— at the side	6 mm

-			
Conne	ctions/	Termir	hals

Product function	
 removable terminal for auxiliary and control 	No
circuit	
Type of electrical connection	
 for main current circuit 	screw-type terminals
• for auxiliary and control current circuit	screw-type terminals
Type of connectable conductor cross-sections	
 for main contacts 	
— solid	2x (0.5 1.5 mm²), 2x (0.75 2.5 mm²), 2x 4 mm² max.
— finely stranded with core end processing	2x (0.5 1.5 mm²), 2x (0.75 2.5 mm²)
 at AWG conductors for main contacts 	2x (20 16), 2x (18 14), 2x 12
Type of connectable conductor cross-sections	
 for auxiliary contacts 	
— solid	2x (0.5 1.5 mm²), 2x (0.75 2.5 mm²)
— finely stranded with core end processing	2x (0.5 1.5 mm²), 2x (0.75 2.5 mm²)
	2x (20 16), 2x (18 14)

General Product	t Approval			For use in haz	zardous locations
	CSA		EHC	ATEX	IECEx
Declaration of Conformity	Test Certificates		Marine / Ship	pping	
EG-Konf.	Special Test Certi- ficate	Type Test Certific- ates/Test Report	ABS	B U R E A U V E R ITAS	GL
Marine / Shippin	Ig				other
LIOVOIS Register LRS	PRS	RINA	RMRS	DNV-GL	Miscellaneous
other					

Confirmation

Further information

Information- and Downloadcenter (Catalogs, Brochures,...) http://www.siemens.com/industrial-controls/catalogs

Industry Mall (Online ordering system)

https://mall.industry.siemens.com/mall/en/en/Catalog/product?mlfb=3RU1116-0EB0

Cax online generator

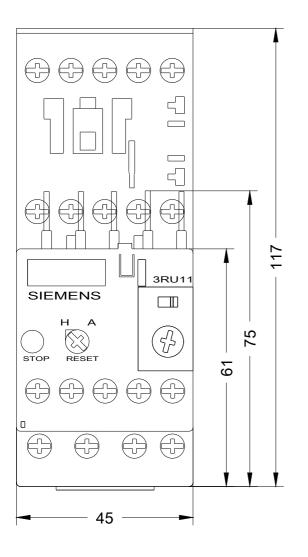
http://support.automation.siemens.com/WW/CAXorder/default.aspx?lang=en&mlfb=3RU1116-0EB0

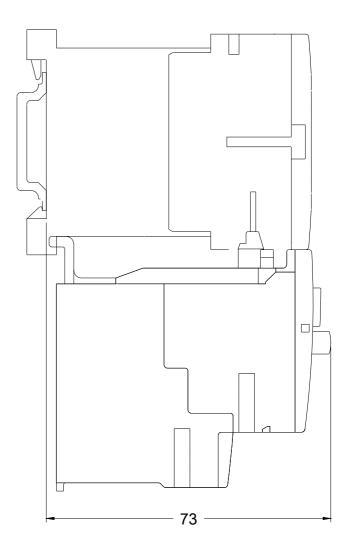
Service&Support (Manuals, Certificates, Characteristics, FAQs,...) https://support.industry.siemens.com/cs/ww/en/ps/3RU1116-0EB0

Image database (product images, 2D dimension drawings, 3D models, device circuit diagrams, EPLAN macros, ...) http://www.automation.siemens.com/bilddb/cax_de.aspx?mlfb=3RU1116-0EB0&lang=en

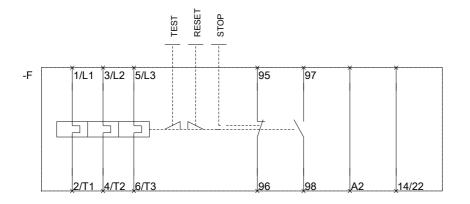
Characteristic: Tripping characteristics, I²t, Let-through current https://support.industry.siemens.com/cs/ww/en/ps/3RU1116-0EB0/char

Further characteristics (e.g. electrical endurance, switching frequency) http://www.automation.siemens.com/bilddb/index.aspx?view=Search&mlfb=3RU1116-0EB0&objecttype=14&gridview=view1





MEBIERSASHI



MVERIFORRO

last modified:

09/27/2018 🖸