

SIEMENS

Data sheet 3RU1116-1CB0



Overload relay 1.8...2.5 A For motor protection Size S00, Class 10 Contactor mounting Main circuit: screw terminal Auxiliary circuit: screw terminal Manual-Automatic-Reset !!! Phased-out product !!! Successor is SIRIUS 3RU2 Preferred successor type is >>3RU2116-1CB0<<

Figure similar

Product brand name	SIRIUS			
Product designation	thermal overload relay			
General technical data				
Size of overload relay	S00			
Size of contactor can be combined company-specific	S00			
Power loss [W] total typical	6.6 W			
Insulation voltage with degree of pollution 3 rated value	690 V			
Surge voltage resistance rated value	6 kV			
Protection class IP				
• on the front	IP20			
Shock resistance	8g / 10 ms			
Type of protection	DMT 98 ATEX G 001			
Protection against electrical shock	finger-safe			
Reference code acc. to DIN EN 81346-2	F			

	ΑŢ	II i	n'a	114	м		l a	ш	100	a.T		l m l	a	ш	II a	м	(0)	
7				113	41	v		и	ı,	7	σ,		ш	114	ĽΨ	"	Ю.	

Installation altitude at height above sea level

• maximum	2 000 m
Ambient temperature	
during operation	-20 +70 °C
during storage	-55 +80 °C
during transport	-55 +80 °C
Relative humidity during operation	100 %
Main circuit	
Number of poles for main current circuit	3
Adjustable pick-up value current of the current-	1.8 2.5 A
dependent overload release	
Operating voltage	
 at AC-3 rated value maximum 	690 V
Auxiliary circuit	
Number of NC contacts for auxiliary contacts	1
Number of NO contacts for auxiliary contacts	1
Number of CO contacts	
for auxiliary contacts	0
Operating current of auxiliary contacts at AC-15	
● at 24 V	3 A
● at 110 V	3 A
● at 120 V	3 A
● at 125 V	3 A
● at 230 V	2 A
● at 400 V	1 A
Operating current of auxiliary contacts at DC-13	
● at 24 V	1 A
● at 110 V	0.22 A
● at 125 V	0.22 A
● at 220 V	0.11 A
Protective and monitoring functions	
Trip class	CLASS 10
Short-circuit protection	
Design of the fuse link	
 for short-circuit protection of the auxiliary switch required 	fuse gL/gG: 6 A, quick: 10 A
Installation/ mounting/ dimensions	
Mounting position	with vertical mounting surface +/-135° rotatable, with vertical mounting surface +/- 45° tiltable to the front and back

Height

Width

Depth

87 mm

45 mm

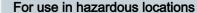
78 mm

Required spacing	
with side-by-side mounting	
— forwards	0 mm
— Backwards	0 mm
— upwards	0 mm
— downwards	0 mm
— at the side	0 mm
• for grounded parts	
— forwards	0 mm
— Backwards	0 mm
— upwards	0 mm
— at the side	6 mm
— downwards	0 mm
• for live parts	
— forwards	0 mm
— Backwards	0 mm
— upwards	0 mm
— downwards	0 mm
— at the side	6 mm

Connections/Terminals	
Product function	
 removable terminal for auxiliary and control circuit 	No
Type of electrical connection	
• for main current circuit	screw-type terminals
• for auxiliary and control current circuit	screw-type terminals
Type of connectable conductor cross-sections	
• for main contacts	
— solid	2x (0.5 1.5 mm²), 2x (0.75 2.5 mm²), 2x 4 mm² max.
 finely stranded with core end processing 	2x (0.5 1.5 mm²), 2x (0.75 2.5 mm²)
 at AWG conductors for main contacts 	2x (20 16), 2x (18 14), 2x 12
Type of connectable conductor cross-sections	
• for auxiliary contacts	
— solid	2x (0.5 1.5 mm²), 2x (0.75 2.5 mm²)
 finely stranded with core end processing 	2x (0.5 1.5 mm²), 2x (0.75 2.5 mm²)
 at AWG conductors for auxiliary contacts 	2x (20 16), 2x (18 14)

Certificates/approvals

General Product Approval















IECEx

Declaration of
Conformity

Test Certificates

Marine / Shipping



Special Test Certificate

Type Test Certificates/Test Report







 GL

Marine / Shipping

other











Miscellaneous

other

Confirmation

Further information

Information- and Downloadcenter (Catalogs, Brochures,...)

http://www.siemens.com/industrial-controls/catalogs

Industry Mall (Online ordering system)

https://mall.industry.siemens.com/mall/en/en/Catalog/product?mlfb=3RU1116-1CB0

Cax online generator

http://support.automation.siemens.com/WW/CAXorder/default.aspx?lang=en&mlfb=3RU1116-1CB0

Service&Support (Manuals, Certificates, Characteristics, FAQs,...)

https://support.industry.siemens.com/cs/ww/en/ps/3RU1116-1CB0

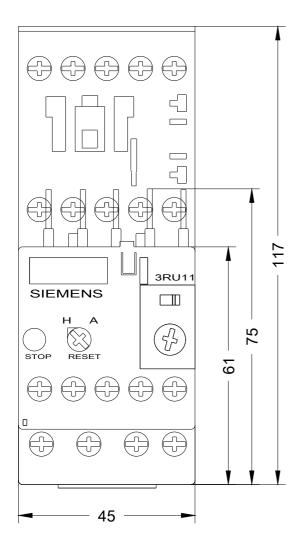
Image database (product images, 2D dimension drawings, 3D models, device circuit diagrams, EPLAN macros, ...) http://www.automation.siemens.com/bilddb/cax_de.aspx?mlfb=3RU1116-1CB0&lang=en

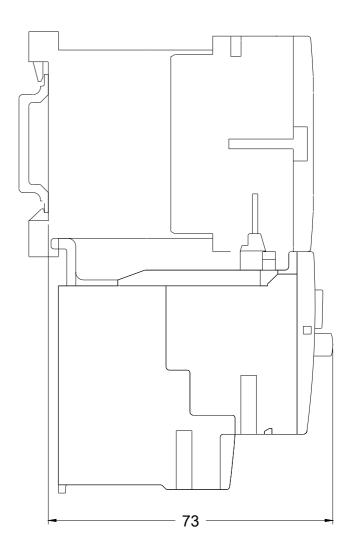
Characteristic: Tripping characteristics, I2t, Let-through current

https://support.industry.siemens.com/cs/ww/en/ps/3RU1116-1CB0/char

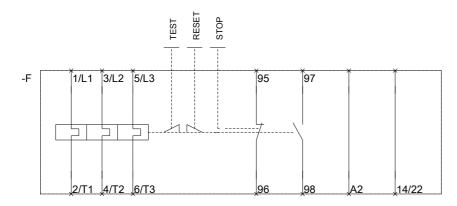
Further characteristics (e.g. electrical endurance, switching frequency)

 $\underline{\text{http://www.automation.siemens.com/bilddb/index.aspx?view=Search\&mlfb=3RU1116-1CB0\&objecttype=14\&gridview=view1}$





MEDBERSYSHI



MARIENEOPARO

last modified: 09/21/2018 🖸